# **MOEN**<sup>®</sup>

# Specifications

## **DESCRIPTION**

- · Metal construction with various finishes identified by suffix
- Double check valve in handle

# **OPERATION**

• Simple function, full spray

### **FLOW**


• Limited to 1.75 gpm (6.7 L/min) max.

### **STANDARDS**

- Designed and manufactured to comply with the applicable requirements of ASME A112.18.1/CSA B-125.1, ASSE 1014 and all applicable specifications referenced therein
- Third party certified to WaterSense®

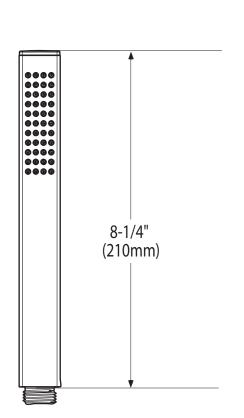
### **WARRANTY**

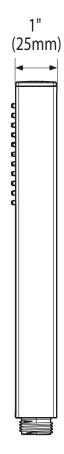
- Lifetime limited warranty against leaks, drips and finish defects to the original consumer purchaser
- 5 year warranty if used in commercial installations



Models: 189575 series







CRITICAL DIMENSIONS
(DO NOT SCALE)

FOR MORE INFORMATION: 1-800-BUY-MOEN www.moen.com